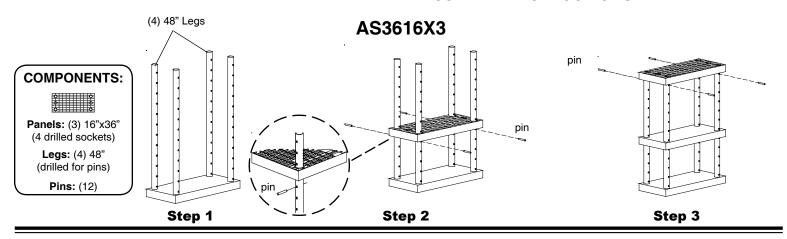
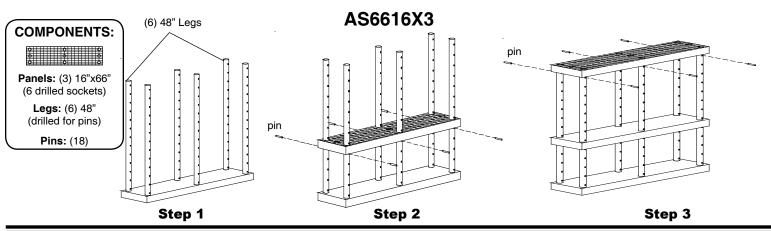
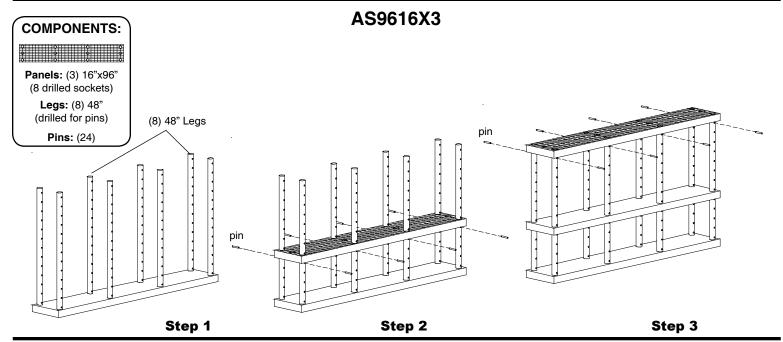
### Adjustable DuraShelf®

#### ASSEMBLY INSTRUCTIONS







### **Step 1**Lay one of the adjustable shelf panels on the floor and place **48**" **posts** into the open

# Step 2 Insert the shelf pins into the posts at desired height and slide second shelf down the 48" posts until it rests squarely on the pins.

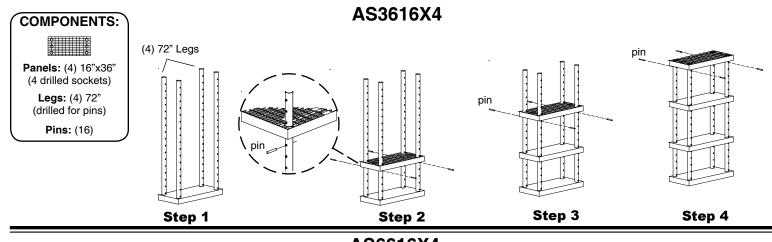
**Step 3**Repeat step 2 until shelf unit is complete.

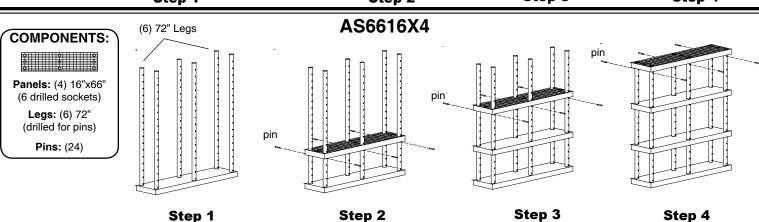


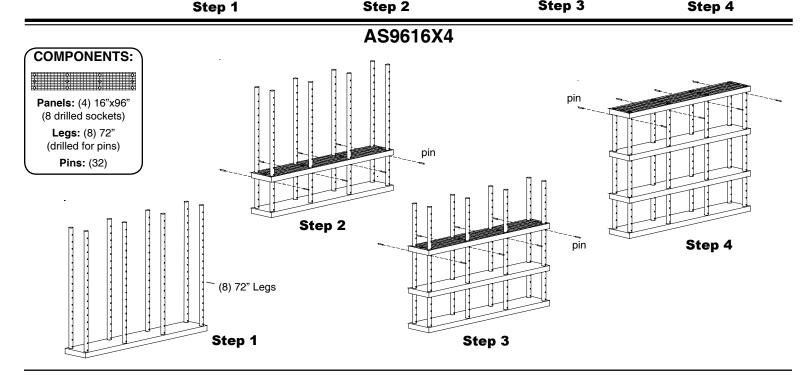
sockets as shown.

### Adjustable DuraShelf®

#### **ASSEMBLY INSTRUCTIONS**







## **Step 1**Lay one of the adjustable shelf panels on the floor and place **72" posts** into the open sockets as shown.

## Step 2 Insert the shelf pins into the posts at desired height and slide second shelf down the 72" posts until it rests squarely on the pins.

**Step 3**Repeat step 2 until shelf unit is complete.

